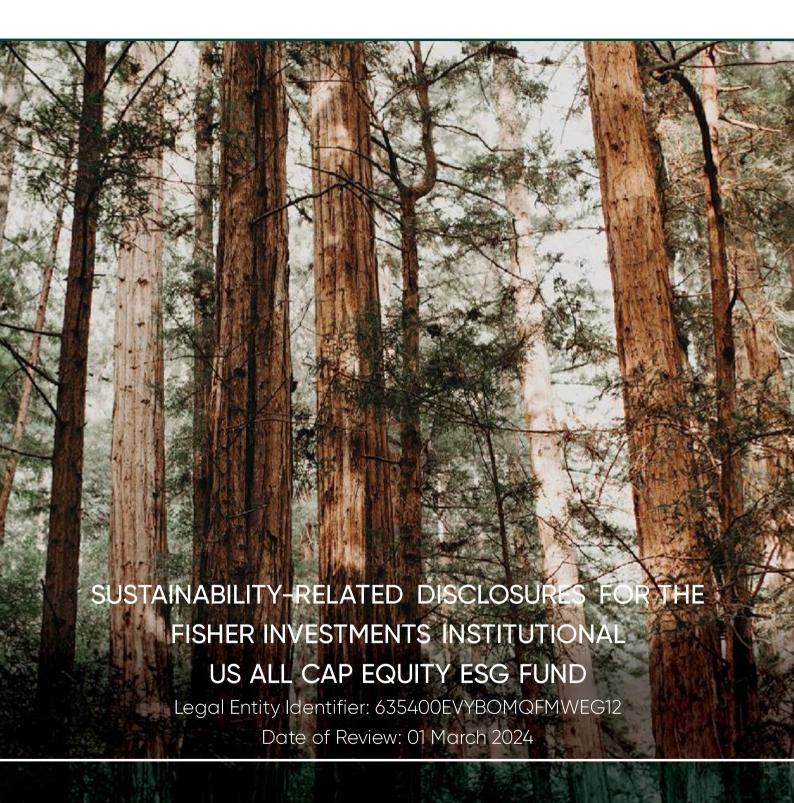
FISHER INVESTMENTS INSTITUTIONAL FUNDS PLC



Disclaimer: The present working document may be subject to further regulatory changes. This document is issued for information purposes only in accordance with the requirements of SFDR. It is not intended as investment advice and is not an offer or a recommendation about managing or investing assets. The information contained herein is current as of the date of issuance and is subject to change without notice.

Summary

Pursuant to the Sustainable Finance Disclosure Regulation (Regulation EU/2019/2088) as amended ("SFDR"), the Fisher Investments Institutional US All Cap Equity ESG Fund (the "Fund") meets the criteria to qualify as an "Article 8 Financial Product", that is a financial product which promotes, among other characteristics, environmental or social characteristics, or a combin ation of those characteristics and provided that the companies that the financial product invests in follow good governance practices. These sustainability-related disclosures have been prepared for the purpose of meeting the financial product level website disclosure requirements contained in SFDR applicable to an Article 8 Financial Product.

The Fund, a sub-fund of Fisher Investments Institutional Funds plc (the "Company"), seeks to outperform the Russell 3000 Index (the "Benchmark"). Fisher Asset Management, LLC, the investment manager of the Fund (the "Investment Manager"), utilises an investment strategy based upon top-down and bottom-up research. This combined approach allows the Investment Manager to select the sectors, style and equity securities it believes are most likely to generate the highest expected returns while also considering appropriate environmental, social and governance ("ESG") factor analysis to such securities.

The Fund promotes a broad range of environmental and social characteristics through its direct investments in issuers of equities or debt securities ("Investee Companies") as described below. However, the Fund does not have sustainable investments as its objective.

The environmental and social characteristics promoted through the Fund's direct investments in Investee Companies, which the Investment Manager expects to constitute 95% of the Fund's portfolio, are the following:

- Lower Greenhouse Gas ("GHG") Intensity: The Fund promotes environmental characteristics by seeking to have a portfolio with a weighted average GHG intensity that is lower than the Benchmark. GHG intensity is an Investee Company's Scope 1 + Scope 2 GHG emissions normalized by sales. The Investment Manager measures the achievement of this characteristic by measuring the weighted average scope 1 + 2 GHG intensity of the Investee Companies included in the portfolio as compared to the same metric for the constituents of the Benchmark. This is monitored on a periodic basis (no less than quarterly) in order to ensure the Fund is meeting the relevant target, with the Investment Manager taking corrective action as warranted should a target not be met.
- <u>Higher ESG Score</u>: The Fund promotes environmental and social characteristics by seeking to have a portfolio with a
 weighted average ESG score, as measured by an independent data provider (a "Data Provider") selected by the
 Investment Manager, that is higher than the Benchmark. Such ESG scores are such Data Provider's measurement of an
 Investee Company's management of financially relevant ESG risks and opportunities as measured against peers. This is
 monitored on a periodic basis (no less than quarterly) in order to ensure the Fund is meeting the relevant target, with
 the Investment Manager taking corrective action as warranted should a target not be met.
- <u>Sustainable Investments</u>: The Fund promotes environmental and social characteristics by seeking to have a portfolio that is composed of a minimum of 5% of investments that constitute a sustainable investment ("Sustainable Investment") as defined under SFDR. This is monitored on a periodic basis (no less than quarterly) in order to ensure the Fund is meeting the relevant target, with the Investment Manager taking corrective action as warranted should a target not be met.
- ESG Minimum Standards: The Fund applies comprehensive and robust ESG exclusionary screens to prevent the Fund from investing in Investee Companies that do not meet the Investment Manager's minimum ESG criteria that take into account certain environmental and social considerations. ESG minimum standards are applied to Investee Companies in the form of ESG-related exclusions and are monitored to ensure that the portfolio meets the minimum standards set by the Investment Manager's ESG policy on a pass/fail basis. This are monitored on an on-going basis (typically daily) and any Investee Company that no longer passes the ESG Minimum Standards will be elevated for removal from the Fund consistent with the Investment Manager's monitoring policies.

The Fund has designated the Benchmark as the reference benchmark to determine whether it is aligned with some of the environmental and/or social characteristics that it promotes. However, the Benchmark is a mainstream index that does not take account of ESG factors in its construction and is therefore not continuously aligned with the environmental or social characteristics promoted by the Fund.

The Investment Manager conducts due diligence on the underlying assets within the Fund on both a pre-investment and an ongoing basis. The due diligence carried out on the underlying assets of the Fund is largely connected to the Investment Manager's initial top-down investment decisions. Once the high level themes are determined, the Securities Analysts focus on the security selection process to help ensure current and prospective holdings possess strategic attributes consistent with the Investment Manager's high level themes. The securities held in the Fund, as well as potential purchase candidates, are actively monitored and analysed on an ongoing basis to help ensure their appropriate portfolio inclusion. In addition, the Fund requires that all Investee Companies follow good governance practices. The Investment Manager assesses good governance practices of Investee Companies qualitatively through the fundamental research process and quantitatively through the application of both the ESG minimum standards and additional governance-related minimum standards using information provided by a Data Provider. Examples of governance factors include, but are not limited to: shareholder concentration, a company's governance or social controversies (including those related to human or labour rights, labour management relations, bribery/fraud, and discrimination and workforce diversity) as well as with respect to sound management structures, employee relations, remuneration of staff and tax compliance.

While it is not the Fund's objective, the Fund does make a minimum commitment to hold at least 5% of the Fund's portfolio in Sustainable Investments with an environmental objective in economic activities that also are considered to be environmentally sustainable investments under the EU Taxonomy Regulation (Regulation (EU) 2020/852) (the "EU Taxonomy") or a social objective. In order for an Investee Company to be considered a Sustainable Investment, it must be assessed by the Investment Manager as meeting the following criteria: (i) it must have at least 20% turnover (revenue) in the aggregate attributed to one or more environmental or social objectives; (ii) it must do no significant harm ("DNSH") to any other environmental or social objective and (iii) it must follow good governance practices. The Investment Manager's DNSH assessment involves comparing data provided by a Data Provider against minimum thresholds that the Investment Manager believes indicate clear evidence of significant harm to an environmental or social objective. As part of its DNSH assessment, the Investment Manager will use data from the mandatory principal adverse impact ("PAI") indicators provided in Table 1 of Annex 1 of the Commission Delegated Regulation (EU) 2022/1288 (the "RTS") when Investee Company reported data, or estimates of such data provided by a Data Provider, for such PAI indicators is widely available and reliable. Unfortunately, the availability of reliable data for the mandatory PAI indicators varies greatly. Therefore, in cases where data for a mandatory PAI indicator is not widely available or reliable, the Investment Manager uses proxy data that incorporates information related to that mandatory PAI indicator.

Supporting the environmental and social characteristics promoted by the Fund, the Investment Manager has dedicated staff that works to identify ESG risks and opportunities and conducts engagement with Investee Companies. The Investment Manager utilises a combination of qualitative and quantitative information to generate a focus list of potential ESG engagement opportunities. Such information includes the consideration of PAIs on sustainability factors such as those related to GHG emissions, biodiversity, human rights, employee and social matters, anti-corruption and anti-bribery. The list is further refined based on bottom up company research. As part of the engagement process, the Investment Manager reviews a wide range of materials, which may include: analysis from the Data Providers, Investee Company financial and sustainability disclosures, research from responsible investment network partners and relevant non-governmental organization ("NGO") reports. There is no guarantee that the Investment Manager will directly engage with all, or any, of the Fund's Investee Companies in any given year, as direct engagements are determined based on a multitude of factors. These factors include, without limitation, the PAIs on sustainability factors listed above as well as a combination of qualitative and quantitative information used to generate a focus list of potential ESG engagement opportunities.

The Investment Manager relies upon MSCI and Sustainalytics to provide the data necessary to monitor the environmental and social characteristics promoted by the Fund. While the Investment Manager uses some of the world's leading ESG data providers, limitations do exist. Such limitations may naturally affect the Investment Manager's decisions and how the environmental and social characteristics promoted by the Fund are monitored/reported. Such limitations include (i) accuracy of estimates, (ii) timeliness of data and (iii) lack of reporting standards.

For further details on the Fund and the Company, please refer to currently issued version of the Company's prospectus and supplements and the latest annual report which may be accessed at https://www.fisherinvestments.com/en-gb/ucits.

IMPORTANT: Please note that as a financial product which promotes, among other characteristics, environmental or social characteristics, or a combination of those characteristics, the Fund may underperform or perform differently relative to other comparable funds that do not promote environmental and/or social characteristics.

No sustainable investment objective

The Fund promotes environmental and social characteristics, but does not have as its objective sustainable investment. While it is not the Fund's objective, the Fund does make a minimum commitment to hold at least 5% of the Fund's portfolio in Sustainable Investments with an environmental objective in economic activities that qualify as environmentally sustainable under the EU Taxonomy or a social objective. The following describes the Investment Manager's process for assessing significant harm in the Sustainable Investments portion of the Fund.

In order for an Investee Company to be considered a Sustainable Investment, it must be assessed by the Investment Manager as meeting the following criteria: (i) it must have at least 20% turnover (revenue) in the aggregate attributed to one or more environmental or social objectives; (ii) it must DNSH to any other environmental or social objective and (iii) it must follow good governance practices. The Investment Manager's DNSH assessment involves comparing data provided by a Data Provider against minimum thresholds that the Investment Manager believes indicate clear evidence of significant harm to an environmental or social objective. Examples of information used in this assessment includes, but is not limited to, the following with respect to an Investee Company: (i) evidence of violations of global norms: (ii) its business activities: and (iii) its involvement in ESG controversies (as assessed by a Data Provider). This assessment shall also consider data that indicates that it has a principal adverse impact ("PAI") on environmental, social or employee matters, respect for human rights, anti-corruption and anti-bribery matters ("sustainability factors"), as measured based on minimum thresholds applied by the Investment Manager with respect to the mandatory PAI indicators provided in Table 1 of Annex 1 of the RTS. Such mandatory PAI indicator data will be used in the Investment Manager's DNSH assessment when Investee Company reported data, or estimates of such data provided by a Data Provider, for such PAI indicators is widely available and reliable. Unfortunately, the availability of reliable data for the mandatory PAI indicators varies greatly. Therefore, in cases where data for a mandatory PAI indicator is not widely available or reliable, the Investment Manager uses proxy data that incorporates information related to that mandatory PAI indicator. The Investment Manager expects that data availability and reliability for the mandatory PAI indicators will increase over time, decreasing the need to use estimates and proxy data in its DNSH assessment and this section will be updated over time. As of the date of this publication, the Investment Manager does not take into account any of the PAI indicators in Tables 2 and 3 of Annex 1 of the RTS in its DNSH assessment. Further details on the Investment Manager's DNSH assessment, and how the mandatory PAI indicators are taken into account, are below.

DNSH Assessment:

In order for an Investee Company to be considered a Sustainable Investment, one requirement is that such Investee Company must DNSH to any environmental or social objective by meeting the following criteria:

PAI	DNSH Criteria	
Environmental Objectives		
GHG Emissions	An Investee Company must not have evidence of being in the worst fifth percentile for Scope 1+2 GHG emissions within a broad universe of global investible companies unless it has committed to a science -based emission reduction target aligned with the Science Based Target initiative (SBTi: https://sciencebasedtargets.org/) as assessed by a Data Provider. GHG emissions means emissions in terms of tons of carbon dioxide equivalent of carbon dioxide (CO $_2$), methane (CH $_4$), nitrous oxide (N $_2$ O), hydrofluorocarbons (HFCs), perfluorocarbons (PFCs), nitrogen trifluoride (NF $_3$) and sulphur hexafluoride (SF $_6$)	
An Investee Company must not have evidence of being in the worst decile for Scope 1+2 within a broader universe of investible companies. GHG intensity is an Investee Company's Sc 2 GHG emissions normalized by sales as assessed by a Data Provider.		
	An Investee Company must not have evidence of 5% or more revenue coming from thermal coal or oil sands activities nor derive 5% or more power generation from thermal coal sources.	
	An Investee Company must not have evidence of a very severe environmental controversy score as assessed by a Data Provider, which is an environmental controversy score of 0 (on a scale of 0 to 10) as measured by a Data Provider. Such very severe environmental controversies include, but are not limited to, widespread or egregious impacts due to corporate GHG emissions, resistance to improved practices, and criticism by NGOs and/or other third-party observers.	
Biodiversity	An Investee Company must not have evidence of a very severe biodiversity-related controversy as assessed by a Data Provider, which is a biodiversity and land use controversy score of 0 (on a scale of 0 to 10) as measured by a Data Provider. Such very severe biodiversity-related controversies include, but are not limited	

	to, widespread or egregious impacts due to the Investee Company's use of natural resources, impacts due to direct or indirect use of the Investee Company's products or services, resistance to improved practices, and criticism by NGOs and/or other third-party observers.			
Water	An Investee Company must not have evidence of a very severe water-related controversy as assessed by a Data Provider, which is a water stress controversy score of 0 (on a scale of 0 to 10) as measured by a Data Provider. Such very severe water-related controversies include, but are not limited to, widespread or egregious impacts due to emissions, resistance to improved practices, and criticism by NGOs and/or other third-party observers.			
Waste	An Investee Company must not have evidence of a very severe toxic emissions-related controversy as assessed by a Data Provider, which is a toxic spills and releases controversy score of 0 (on a scale of 0 to 10) as measured by a Data Provider. Such very severe toxic emissions-related controversies include, but are not limited to, widespread or egregious impacts due to hazardous emissions, resistance to improved practices, and criticism by NGOs and/or other third-party observers.			
Social Objective	Social Objectives			
Social and Employee Matters, Respect for Human Rights, Anti-Corruption and Anti-	An Investee Company must not have evidence of failing to meet the UN Global Compact principles, the United Nations Guiding Principles for Business and Human Rights, and the International Labour Organization's fundamental principles as measured by a Data Provider. An Investee Company must not have evidence of very severe controversies indicating an Investee Company's fails to meet the Organisation for Economic Cooperation and Development ("OECD") Guidelines for Multinational Enterprises, which is a social or governance controversy score of 0 (on a scale of 0 to 10) as measured by a Data Provider.			
Bribery Matters	An Investee Company must not have zero female board members as reported by a Data Provider. An Investee Company must not have evidence of a very severe discrimination and workforce diversity controversy as assessed by a Data Provider, which is a discrimination and workforce diversity controversy score of 0 (on a scale of 0 to 10) as measured by a Data Provider. Such very severe discrimination and workforce diversity controversies include, but are not limited to, widespread or egregious instances of discrimination on the basis of sex, race, or ethnicity, resistance to improved practices, and critic ism by NGOs and/or other third-party observers. An Investee Company must not have any evidence of ties to controversial weapons, including, but not limited to, anti-personnel mines, cluster munitions, chemical weapons and biological weapons as assessed by a Data Provider.			

<u>How the mandatory PAI indicators are taken into account in the DNSH assessment:</u>

As noted above, the availability of reliable data for the mandatory PAI indicators varies greatly. In cases where data for a mandatory PAI indicator is not widely available or reliable, the Investment Manager uses proxy data that incorporates information related to that mandatory PAI indicator. The following mandatory PAI indicators from Table 1 of Annex 1 of the RTS are taken into account as of the date of this publication:

PAI Indicator from	How the PAI Indicator is Taken Into Account in the DNSH Assessment	
Table 1 of Annex 1 of		
the RTS		
PAI Indicator 1 (GHG Emissions)	PAI indicator 1 is partially taken into account by utilizing Scope 1+2 GHG emissions information as described above. Scope 3 carbon intensity is not taken into account due to the low availability of company disclosed data and low reliability of modeled estimates currently available. Since PAI indicator 1 is used in the DNSH assessment at an Investee Company level (and not at a financial market participant level, such as an investment firm), only the total Scope 1+2 GHG emissions are taken into account, and they are not scaled by the size of the Fund's investment in the Investee Company.	
PAI Indicator 2 (Carbon Footprint)	PAI indicator 2 is partially taken into account by utilizing Scope 1+2 GHG emissions information as described above. Scope 3 carbon intensity is not taken into account due to the low availability of company disclosed data and low reliability of modeled estimates currently available. Because PAI indicator 2 is used in the DNSH assessment at an Investee Company level (and not at a financial market participant level, such as an investment firm), only the portion of the formula provided in the RTS to be used for PAI indicator 2 that is relevant to an Investee Company is taken into account.	

PAI Indicator 3 (GHG	PAI indicator 3 is partially taken into account by utilizing Scope 1+2 GHG intensity information		
Intensity of Investee	as described above. Scope 3 carbon intensity is not taken into account due to the low		
Companies)	availability of company disclosed data and low reliability of modeled estimates currently		
	available. Because PAI indicator 3 is used in the DNSH assessment at an Investee Company level		
	(and not at a financial market participant level, such as an investment firm), only the portion of		
	the formula provided in the RTS to be used for PAI indicator 3 that is relevant to an Investee		
	Company is taken into account.		
PAI Indicator 4 (Exposure to	PAI indicator 4 is partially taken into account by utilizing thermal coal & oil sands extraction and		
Companies Active in the	thermal coal power generation information as described above. Company disclosed data for		
Fossil Fuels Sector)	PAI indicator 4 that indicates whether an Investee Company is active in the fossil fuels sector is		
·	currently limited.		
PAI Indicator 5 (Share of	PAI indicator 5 is not taken directly into account due to limited reliable company disclosed data		
Non-Renewable Energy	being available on the share of non-renewable energy that is consumed and/or produced by an		
Consumption and	Investee Company. However, excluding any Investee Company as described in the GHG		
Production)	Emissions PAI description above serves as an appropriate proxy for DNSH assessment at this		
,	time.		
PAI Indicator 6 (Energy	PAI indicator 6 is not taken into account due to limited reliable company disclosed data being		
Consumption Intensity per	available on the energy consumption intensity of Investee Companies in high impact climate		
High Impact Climate Sector)	sectors. However, excluding any Investee Company as described in the GHG Emissions PAI		
	description above serves as an appropriate proxy for DNSH assessment at this time.		
PAI Indicator 7 (Activities	PAI indicator 7 is partially taken into account by requiring an Investee Company not to have		
Negatively Affecting	evidence of a very severe biodiversity-related controversy as assessed by a Data Provider as		
Biodiversity-Sensitive Areas)	described above. The Investment Manager does not currently take into consideration company		
Biodiversity sensitive Areasy	disclosed data for PAI indicator 7 because it is limited or unreliable, and instead relies upon the		
	biodiversity and land use controversy score as an appropriate proxy at this time.		
PAI Indicator 8 (Emissions to	PAI indicator 8 is partially taken into account by requiring an Investee Company not to have		
Water)	evidence of a very severe water-related controversy as assessed by a Data Provider as		
water)	·		
	described above. The Investment Manager does not currently take into consideration company		
	disclosed data for PAI indicator 8 because it is limited or unreliable, and instead relies upon the		
DALladicator O (Hararday)	water stress controversy score as an appropriate proxy at this time.		
PAI Indicator 9 (Hazardous	PAI indicator 9 is partially taken into account by requiring an Investee Company not to have		
Waste and Radioactive	evidence of a very severe toxic emissions-related controversy as assessed by a Data Provider		
Waste Ratio)	as described above. The Investment Manager does not currently take into consideration		
	company disclosed data for PAI indicator 9 because it is limited or unreliable, and instead relies		
5411 1: 1 40 0 5 1 1:	upon the toxic spills and releases controversy score as an appropriate proxy at this time.		
PAI Indicator 10 (Violations	PAI indicator 10 is taken into account by requiring an Investee Company to (i) not have evidence		
of UN Global Compact	of failure of meeting the UN Global Compact principles, the United Nations Guiding Principles		
Principles and OECD	for Business and Human Rights, and the International Labour Organization's fundamental		
Guidelines for Multinational	principles and (ii) not have evidence of very severe controversies indicating an Investee		
Enterprises)	Company's fails to meet the OECD Guidelines for Multinational Enterprises as assessed by a		
	Data Provider.		
PAI Indicator 11 (Lack of	PAI indicator 11 is not taken into account due to limited reliable company disclosed data being		
Processes and Compliance	available on whether an Investee Company has processes and compliance mechanisms in place		
Mechanisms to Monitor	to monitor for compliance with the UN Global Compact Principles and OECD Guidelines for		
Compliance with UN Global	Multinational Enterprises and there is not an appropriate proxy available. However, excluding		
Compact Principles and	any Investee Company failing to meet the Investment Manager's ESG Minimum Standards		
OECD Guidelines for	sustainability indicator or its good governance policy (each described below) serves as an		
Multinational Enterprises)	appropriate proxy for DNSH assessment at this time.		
PAI Indicator 12 (Unadjusted	PAI indicator 12 is not taken into account due to limited company data being available on the		
Gender Pay Gap)	unadjusted gender pay gap of an Investee Company. However, excluding any Investee		
	Company as described above with a very severe discrimination or workforce diversity		
	controversy serves as an appropriate proxy for DNSH assessment at this time.		
PAI Indicator 13 (Board	PAI indicator 13 is taken into account by excluding Investee Companies with evidence of having		
Gender Diversity)	zero female board members as assessed by a Data Provider.		
PAI Indicator 14 (Exposure to	PAI indicator 14 is taken into account by requiring an Investee Company to not have clear		
Controversial Weapons)	evidence of ties to controversial weapons, including, but not limited to, anti-personnel mines,		
	cluster munitions, chemical weapons and biological weapons as assessed by a Data Provider.		
	The state of the s		



Because the Investment Manager only considers the Fund's Investee Companies to be eligible to be Sustainable Investments, the Investment Manager does not take into account the mandatory PAI indicators in Table 1 of Annex 1 of the RTS applicable to investments in sovereigns, supranationals and real estate assets into its DNSH assessment. The Investment Manager does not take into consideration any of the optional PAI indicators in Tables 2 and 3 of Annex 1 of the RTS into its DNSH assessment.

Alignment with the OECD Guidelines for Multinational Enterprises and the UN Guiding Principles on Business and Human Rights:

As part of its DNSH assessment, the Investment Manager requires that an Investee Company to (i) not have evidence of failure of meeting the UN Global Compact principles, the United Nations Guiding Principles for Business and Human Rights, and the International Labour Organization's fundamental principles and (ii) not have evidence of very severe controversies indicating an Investee Company's fails to meet the OECD Guidelines for Multinational Enterprises (the "Minimum Safeguards"). Investee Companies that pass this criteria are considered by the Investment Manager to be aligned with the OECD Guidelines for Multinational Enterprises and the UN Guiding Principles on Business and Human Rights, including the principles and rights set out in the eight fundamental conventions identified in the Declaration of the International Labour Organisation on Fundamental Principles and Rights at Work and the International Bill of Human Rights.

Environmental or social characteristics of the financial product

The Fund promotes a broad range of environmental and social characteristics through its direct investments in Investee Companies. Environmental and social considerations include:

- Lower GHG Intensity: The Fund promotes environmental characteristics by seeking to have a portfolio with a weighted average GHG intensity that is lower than the Benchmark. GHG intensity is an Investee Company's Scope 1 + Scope 2 GHG emissions normalized by sales. The portfolio's weighted average GHG intensity is calculated by measuring the weighted average scope 1 + 2 GHG intensity of the Investee Companies included in the portfolio as compared to the same metric for the constituents of the Benchmark.
- <u>Higher ESG Score:</u> The Fund promotes environmental and social characteristics by seeking to have a portfolio with a weighted average ESG score, as measured by a Data Provider, that is higher than the Benchmark. Such ESG scores are such Data Provider's measurement of an Investee Company's management of financially relevant ESG risks and opportunities as measured against peers.
- <u>Sustainable Investments:</u> The Fund promotes environmental and social characteristics by seeking to have a portfolio that is composed of a minimum of 5% of investments that constitute Sustainable Investments.
- <u>ESG Minimum Standards:</u> The Fund applies comprehensive and robust ESG exclusionary screens to prevent the Fund from investing in Investee Companies that do not meet the Investment Manager's minimum ESG criteria that take into account certain environmental and social considerations.

The above environmental and social characteristics are only promoted through the Fund's investment in Investee Companies. Such environmental and social characteristics are not promoted through the Fund's other investments (such as government bonds, collective investment schemes, cash, cash equivalents, money market instruments and derivatives). Such other investments are not included in the definition of Investee Companies.

Investment strategy

INVESTMENT STRATEGY

The Investment Manager's strategy is based upon top-down and bottom-up research. This combined approach allows the Investment Manager to select the sectors, style and equity securities it believes are most likely to generate the highest expected returns while also considering appropriate ESG factor analysis to such securities.

The investment strategy focuses on three basic elements:

- Sector Exposure
- Style Decision
- Security Selection

The Investment Manager uses a multitude of indicators or "drivers" to determine sector allocations. This includes:

- Economic drivers such as monetary policy, yield curve, and relative GDP growth analysis.
- Political drivers such as taxation, governmental stability, and political turnover.
- Sentiment drivers that primarily measure consensus thinking to identify the relative popularity of investment categories.

As part of the investment strategy, the Investment Manager applies the Investment Manager's ESG minimum standards on the Fund's Investee Companies to prevent the Fund from investing in Investee Companies that do not meet the Investment Manager's minimum ESG criteria that take into account certain environmental and social considerations, and seeks to construct and maintain a portfolio:

- with a weighted average GHG intensity that is lower than the Benchmark;
- with a weighted average ESG score, as measured by a Data Provider, that is higher than the Benchmark; and
- that is composed of a minimum of 5% of investments that constitute Sustainable Investments.

GOOD GOVERNANCE POLICY

The Investment Manager assesses good governance practices of Investee Companies qualitatively through the fundamental research process and quantitatively through the application of both the ESG minimum standards and additional governance-related minimum standards using information provided by one or more of the Data Providers. Examples of governance factors include, but are not limited to: shareholder concentration, a company's governance or social controversies (including those related to human or labour rights, labour management relations, bribery/fraud, and discrimination and workforce diversity) as well as with respect to sound management structures, employee relations, remuneration of staff and tax compliance.

Exclusion of companies failing to follow good governance practices:

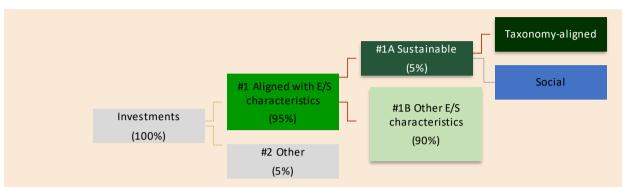
Governance-related data provided by one or more of the Data Providers is used to screen out prospective Investee Companies that, in the opinion of the Investment Manager, clearly fail to follow good governance practices. Evidence of failing to follow good governance practices includes prospective Investee Companies:

- 1) Failing to meet standards of human rights/global business norms, including:
 - The UN Global Compact (https://www.unglobalcompact.org/).
 - The OECD Guidelines for Multinational Enterprises (http://mneguidelines.oecd.org/).
 - The UN Guiding Principles on Business and Human Rights (https://www.ohchr.org/en/ohchr-homepage).
 - The International Labour Organization's eight fundamental principles (https://www.ilo.org/declaration/lang-en/index.htm).
- 2) Embroiled in very severe social, governance or child labour controversies. For more information on what constitutes a very severe social, governance, or child labour controversy, please see the ESG Controversies and Global Norms resource, available through a website form here: https://www.msci.com/esg-and-climate-methodologies.

- 3) Companies failing the Investment Manager's "Good Governance Test" focused on practices that take into account sound management structures, employee relations, remuneration of staff and tax compliance (the "Good Governance Areas").
 - A prospective Investee Company will fail the Good Governance Test if it scores below a 3.0 (on a scale of 0 to 10) on each of a Data Provider's (i) corporate governance score, (ii) human capital score and (iii) tax transparency score (together, the "Good Governance Metrics"). For more information on what the corporate governance, human capital, and tax transparency scores measure, please see here: https://www.msci.com/our-solutions/esg-investing/esg-ratings.
 - o The corporate governance score takes into account sound management structures.
 - o The human capital score takes into account employee relations and remuneration of staff.
 - o The tax transparency score takes into account tax compliance.
 - If a prospective Investee Company scores below a 3.0 on any two of the Good Governance Metrics, then in order to pass the Good Governance Test, the Investment Manager must conduct a qualitative review of such prospective Investee Company, which will include a review of the Good Governance Areas relevant to the scores that are below a 3.0. Such review, documented in the Investment Manager's research systems, may include a review of primary and third-party information sources such as Data Provider ESG reports. Only if the Investment Manager determines through this review that such prospective Investee Company follows good governance practices in the relevant Good Governance Areas will pass the Good Governance Test and be eligible for investment by the Fund. Any prospective Investee Company that the Investment Manager determines does not follow good governance practices in the relevant Good Governance Areas will fail the Good Governance Test and will not be eligible for investment by the Fund.
 - If a prospective Investee Company scores below a 3.0 on only one of the Good Governance Metrics (which means it scored a 3.0 or greater on the other two Good Governance Metrics), such prospective Investee Company will pass the Good Governance Test and be eligible for investment by the Fund.

Proportion of investments

Below is a graphic showing the asset allocation planned for the Fund, which includes the minimum proportion of the investments in the Fund used to meet the environmental and social characteristics promoted by the Fund (box #1) and the minimum proportion of Sustainable Investments the Fund commits to make (box #1A).



- 1 Aligned with E/S characteristics includes the investments of the financial product used to attain the environmental or social characteristics promoted by the financial product.
- **#2 Other** includes the remaining investments of the financial product which are neither aligned with the environmental or social characteristics, nor are qualified as sustainable investments.

The category #1 Aligned with E/S characteristics covers:

- The sub-category #1A Sustainable covers sustainable investments with environmental or social objectives.
- The sub-category **#1B Other E/S characteristics** covers investments aligned with the environmental or social characteristics that do not qualify as sustainable investments.

Box #1 (Investments Aligned with Environmental or Social Characteristics Promoted by the Fund)

Under normal circumstances, substantially all of the assets held in the Fund are expected to be Investee Companies. The Fund only promotes environmental and social characteristics through its direct investments in Investee Companies. The Fund does not use derivatives specifically for the purpose of attaining the environmental and/or social characteristics it promotes. Rather, the Fund may use derivatives for ordinary purposes, as outlined in the Fund's Supplement, that is, for investment purposes and/or for efficient portfolio management purposes and in certain cases this may therefore incidentally relate to the Fund attaining the environmental and social characteristics it promotes.

Box #1A (Sustainable Investments)

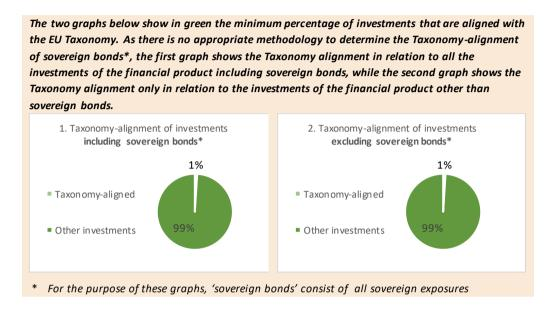
While the Fund does not have as its objective sustainable investment, the Fund will have a minimum proportion of 5% of Sustainable Investments (i) with an environmental objective in economic activities that qualify as environmentally sustainable under the EU Taxonomy ("TR Sustainable Investments") or (ii) with a social objective. The minimum portion of TR Sustainable Investments in the portfolio will be 5%. The Investment Manager expects the Fund to also have Sustainable Investments with a social objective, but has not set a minimum proportion.

The investments that the Investment Manager considers to be TR Sustainable Investments are Investee Companies that must:

- Contribute substantially to one or more of the environmental objectives set forth in the EU Taxonomy: climate change mitigation, climate change adaptation, the sustainable use and protection of water and marine resources, the transition to a circular economy, pollution prevention and control, and the protection and restoration of biodiversity and ecosystems. The Investment Manager relies upon its Data Providers to provide company disclosed Taxonomy-alignment data or estimates consistent with such Data Provider's methodology to classify activities as Taxonomy-aligned or potentially Taxonomy-aligned. The Investment Manager does not have an auditor or third party (other than such Data Provider) independently review such Taxonomy-aligned revenue to assure it complies with the EU Taxonomy. When information about Taxonomy-alignment for an Investee Company is not available from such Data Provider, that Investee Company is assumed to have no Taxonomy-aligned revenue.
- Not significantly harm any of the other environmental objectives set forth in the EU Taxonomy as reported by a Data Provider.

- Pass the Minimum Safeguards.
- Follow good governance practices as assessed by the Investment Manager.

The below graphic shows the minimum percentage of the Fund to which TR Sustainable Investments are planned to be in environmentally sustainable economic activities (as measured by turnover).



Due to limited corporate disclosures, data related to transitional activities is presently not available. Therefore, the minimum share of investments to enabling activities is 0% and the minimum share of investments in transitional activities is 0%.

<u>Box #1B (Non-Sustainable Investments Aligned with Environmental or Social Characteristics Promoted by the Fund)</u> The Investment Manager expects 90% of the Fund's portfolio to consist of Investee Companies that are aligned with the environmental and social characteristics promoted by the Fund, but are not considered to be Sustainable Investments.

Box #2 (Investments Not Aligned with Environmental or Social Characteristics Promoted by the Fund and Not Sustainable Investments)

While the Fund will invest primarily in Investee Companies that align with the environmental and/or social characteristics promoted by the Fund, the Fund may at times hold investments that are not Investee Companies (such as government bonds, collective investment schemes, cash, cash equivalents, money market instruments and derivatives) and are not aligned with the environmental and/or social characteristics promoted by the Fund (box #2). Such investments may be included for liquidity, hedging and/or cash management purposes, in circumstances of extreme volatility or if market factors require and if considered appropriate to the investment objective, or if market factors require the Fund to hold such investments in order to gain exposure to certain jurisdictions or sectors that the Fund cannot otherwise gain direct exposure to through investing in Investee Companies. No minimum environmental or social safeguards will be in place in relation to such investments.

Monitoring of environmental or social characteristics

The Fund uses the following sustainability indicators to measure the attainment of the environmental and social characteristics promoted by the Fund:

- GHG Intensity The Fund seeks to have a portfolio with a weighted average GHG intensity that is lower than the Benchmark.
- ESG Score The Fund seeks to have a portfolio with a weighted average ESG score, as measured by a Data Provider, that is higher than the Benchmark.
- Sustainable Investments The Fundseeks to have a portfoliothat is composed of a minimum of 5% of investments that constitute a Sustainable Investment.
- ESG Minimum Standards The Fund applies comprehensive and robust ESG exclusionary screens to prevent the Fund from investing in Investee Companies that do not meet the Investment Manager's minimum ESG criteria that take into account certain environmental and social considerations

The sustainability indicators used by the Fund to measure the attainment of its promoted environmental and social characteristics are monitored and are managed through the control mechanisms described below:

- ESG Score and GHG Intensity indicators: These indicators are monitored by the Investment Manager on a periodic basis
 (no less than quarterly) by comparing the Fund's portfolio's ESG Score and Carbon Intensity against the Benchmark. If
 either indicator is not meeting its target, the Investment Manager will take corrective action, which will likely include
 making adjustments to the Investee Companies in the portfolio that will result in such indicator meeting its target.
- Sustainable Investments indicator: This indicator is monitored by the Investment Manager on a periodic basis (no less than quarterly) by calculating the weight of the portfolio in Sustainable Investments through the use of data from a Data Provider. If the weight of the Sustainable Investments in the portfolio is less than 5%, the Investment Manager will take corrective action, which will likely include making adjustments to the Investee Companies in the portfolio that will result in such indicator meeting its target.
- ESG Minimum Standards indicator: This indicator is monitored by the Investment Manager on an on-going basis (typically daily) by the Investment Manager using data from a Data Provider. The Investment Manager checks the Fund's Investee Companies against the ESG Minimum Standards to see if any Investee Companies no longer pass. Any Investee Company that no longer passes the ESG Minimum Standards will be elevated for removal from the Fund consistent with the Investment Manager's monitoring policies.

Methodologies for environmental or social characteristics

The Investment Manager's primary method for measuring how the environmental and social characteristics promoted by the Fund are met is through the use of the following sustainability indicators:

Sustainability Indicator	Methodology		
GHG intensity is an Investee Company's Scope 1 + Scope 2 GHG emissions normal intensity is calculated by measuring the weighted average scope 1 + 2 GHG intensity Companies included in the portfolio as compared to the same metric for the companies included in the portfolio as compared to the same metric for the companies included in the portfolio as compared to the same metric for the companies included in the portfolio as compared to the same metric for the companies included in the portfolio as compared to the same metric for the companies included in the portfolio as compared to the same metric for the companies included in the portfolio as compared to the same metric for the companies included in the portfolio as compared to the same metric for the companies included in the portfolio as compared to the same metric for the companies included in the portfolio as compared to the same metric for the companies included in the portfolio as compared to the same metric for the companies included in the portfolio as compared to the same metric for the companies included in the portfolio as compared to the same metric for the companies included in the portfolio as compared to the same metric for the companies included in the portfolio as compared to the same metric for the companies included in the portfolio as compared to the same metric for the companies included in the portfolio as compared to the same metric for the companies included in the portfolio as compared to the same metric for the companies included in the portfolio as compared to the same metric for the companies included in the portfolio as compared to the same metric for the companies included in the portfolio as compared to the same metric for the companies included in the portfolio as compared to the same metric for the companies included in the portfolio as compared to the same metric for the companies included in the portfolio as compared to the same metric for the companies in the			
ESG Score	The ESG score is calculated by measuring the weighted average ESG score (as measured by a Data Provider) of the Investee Companies included in the portfolio as compared to the same metric for the constituents of the Benchmark. Such ESG scores are such Data Provider's measurement of an Investee Company's management of financially relevant ESG risks and opportunities as measured against peers. The methodology of the ESG score can be found here: https://www.msci.com/oursolutions/esg-investing/esg-ratings .		
Sustainable Investments	 solutions/esg-investing/esg-ratings. The Sustainable Investments indicator is calculated by measuring the aggregate portfolio weight of all Sustainable Investments held by the Fund. In order for an Investee Company to be considered a Sustainable Investment, it must be assessed by the Investment Manager as meeting the following criteria: (i) it must have at least 20% turnover (revenue) in the aggregate attributed to one or more environmental or social objectives; (ii) it must DNSH to any other environmental or social objective and (iii) it must follow good governance practices. The Fund considers the following environmental and social objectives: an investment with an environmental objective aligned with SFDR is an investment that has a minimum proportion of revenue from economic activities aligned or potentially aligned to one or more of the EU Taxonomy's environmental objectives, which are: climate change mitigation, climate change adaptation, the sustainable use and protection of water and marine resources, the transition to a circular economy pollution prevention and control, the protection and 		
ESG Minimum Standards	 ESG minimum standards are applied to Investee Companies in the form of ESG-related exclusions and are monitored to ensure that the portfolio meets the minimum standards set by the Investment Manager's ESG policy. These minimum standards include the exclusion of: Investee Companies deemed as failing to meet standards of human rights/global business norms, including:		

- The International Labour Organization's eight fundamental principles (https://www.ilo.org/declaration/lang--en/index.htm).
- Investee Companies involved with controversial weapons (including, but not limited to, landmines, cluster munitions, biological & chemical weapons), nuclear weapons, and those with significant revenue from conventional weapons.
- Investee Companies embroiled in very severe environmental, social, governance or child labour controversies.
- Investee Companies with significant revenue from alcohol, tobacco, gambling, oil sands and thermal coal extraction or significant power generation from thermal coal sources.

Data used is provided by one or more of the Data Providers. A complete list of exclusions applicable to this Fund can be found here. This Fund utilises the Standard ESG exclusion set.

Data sources and processing

Data sources used to attain each of the environmental and social characteristics promoted by the Fund:

The Investment Manager uses the following data sets provided by MSCI and Sustainalytics (the Data Providers) to assist the Fund in attaining each of its promoted environmental and social characteristics:

- MSCI ESG Ratings
- Sustainalytics ESG Risk Ratings
- MSCI ESG Business Involvement Screening
- Sustainalytics Business Involvement Screening
- MSCI ESG Global Norms & Controversies
- MSCI ESG Sustainable Impact Metrics
- MSCI ESG Climate Value-at-Risk & Climate Change Metrics
- MSCI ESG SFDR Adverse Impact Metrics & EU Taxonomy Alignment

The Investment Manager's primary ESG Data Provider is MSCI ESG Research and data from Sustainalytics is used on a very limited basis.

Measures taken to ensure data quality:

The Investment Manager uses ESG data from the Data Providers, which are some of the world's leading ESG data providers, and does not conduct formal reviews to ensure data quality. However, the Investment Manager does engage directly with the Data Providers when information derived from its own primary research process appears to conflict with the data provided by a Data Provider. In such situations, the Investment Manager engages directly with the Data Provider, on an ad hoc and as needed basis to ensure data accuracy.

How data is processed:

Data from the Data Providers is provided directly to the Investment Manager's Portfolio Management and Client Guidelines and Assurance teams through direct data feeds or through a Data Provider's proprietary web portal.

Proportion of data that is estimated:

For the available ESG data the Investment Manager uses in relation to the Fund's promotion of environmental and social characteristics, the following table describes the proportion of such available ESG data that is estimated by the applicable Data Provider as of the date of this publication:

Type of ESG Data	Description	Proportion of data that is estimated
GHG Emissions*	Information provided by a Data	
	Provider to describe an Investee	Scope 1 & Scope 2: Approx. 60% of data is estimated
	Company's GHG emissions	
	Information provided by a Data	
	Provider to describe an Investee	
EU Taxonomy	Company's alignment to economic	>99% of data is estimated
Alignment*	activities that qualify as	>99% of data is estimated
	environmentally sustainable under the	
	EU Taxonomy	
Social Objectives Alignment*	Information provided by a Data	
	Provider to describe an Investee	>95% of data is estimated
	Company's alignment to social	
	objectives	

Business Activities**	Information provided by a Data Provider to describe an Investee Company's exposure to business activities	>60% Estimated: Social activities, including but not limited to, Alcohol, Tobacco, Gambling, Conventional Weapons & Controversial Weapons <60% & >40% Estimated: Thermal Coal, Thermal Coal power generation <40% Estimated: Oil sands
PAI Indicators*	Information provided by a Data Provider regarding PAI indicators applicable to Investee Companies	PAI indicator data varies significantly given the lack of Investee Company reporting standards and enforcement. >60% Estimated: PAI indicators 1,2,3,7,8,9,10,12,14 <60% & >40% Estimated: PAI indicators 5,6 <40% Estimated: PAI indicators 4,11,13
ESG Scoring & Controversies	Information calculated by a Data Provider to describe an Investee Company's ESG score or involvement in ESG-related controversies	ESG scoring and controversy information is derived primarily from a Data Provider's research using such Data Provider's proprietary methodologies. Information about how much data used in generating these proprietary scores is estimated is currently not available.

^{*}Proportions described are compared to the broad market MSCI ACWI IMI Index.

^{**}Proportions are relative to the total amount of data made available by the applicable Data Provider.

Limitations to methodologies and data

The Investment Manager relies on information provided by one or more Data Providers in the methodology used to measure the environmental and social characteristics of the Fund as described above. While the Investment Manager uses some of the world's leading ESG data providers, limitations do exist and data constraint is one of the biggest challenges when it comes to providing sustainability related information to end-investors, especially in the case of principal adverse impacts of investment decisions. Such limitations may naturally affect the Investment Manager's decisions and how the environmental and social characteristics promoted by the Fundare monitored/reported. The following describes some of the specific limitations and how the Investment Manager either mitigates or considers the impact of such limitations:

- The accuracy of estimates: Corporate ESG data is not widely disclosed and at times the Data Providers supplement their data with estimates, which may be less accurate than direct corporate disclosures. The Investment Manager believes that the uses of estimates is largely an unavoidable by-product of low corporate disclosure rates and further believes that its choice of Data Providers helps ensure that when estimates are used, they are done so thoughtfully and with commercially reasonable efforts by such Data Providers.
- The timeliness of data: Corporate disclosures may not be timely, leading the Investment Manager to use out-dated information provided by the Data Providers in the reporting and decision-making process. The timeliness of reported data is a limitation that is expected to improve as global reporting regulation come into effect over time.
- The lack of reporting standards: The lack of standards in corporate reporting may lead the Investment Manager to use information provided by the Data Providers that is not directly comparable across Investee Companies. Such risks should improve over time as reporting standards become more consistent across jurisdictions over time.

Further, the Investment Manager acknowledges such challenges and expects to look for ways to mitigate such limitations in ESG data and methodologies over time. Such activity may include contracting with additional Data Providers to reduce the risks of any individual Data Provider, encouraging direct corporate disclosures through proxyvoting and engagement activities, and on-going partnership with Data Providers, clients and global investor networks to encourage increased corporate disclosures and transparency.

This disclosure may develop and be subject to change in time, due to ongoing improvements in the data available.

Due diligence

The Investment Manager conducts due diligence on the underlying assets within the Fund on both a pre-investment and an ongoing basis.

The due diligence carried out on the underlying assets of the Fund is largely connected to the Investment Manager's initial top-down investment decisions. Typically, the Investment Manager's portfolio positioning reflects its market expectations for up to 12-18 months ahead thereby giving the Investment Manager flexibility to adapt to a variety of market environments. The Investment Policy Committee ("IPC") of the Investment Manager uses a multitude of indicators or "drivers" to determine sector allocations based on information provided by the Capital Markets Research team. These drivers are part of the top-down portion of the investment process and provide the basis for establishing relative risk and return expectations for sectors. The IPC determines the high level themes and the Capital Markets Research team supports the IPC.

Once the high level themes are determined, the Securities Analysts focus on the security selection process to help ensure current and prospective holdings possess strategic attributes consistent with the Investment Manager's high level themes. The Securities Analysts provide the IPC with comprehensive detailed reports and analyses on all currently held securities as well as potential future holdings. The IPC selects and modifies position sizes based on the information from these studies.

Each Securities Analyst typically maintains an average active coverage of 40 to 60 portfolio holdings and potential purchase candidates within their respective coverage area (i.e. Financials, Industrials, Consumer Staples, etc.). These securities are actively monitored and analysed on an ongoing basis to help ensure their appropriate portfolio inclusion. Coverage activities include, but are not limited to: evaluation and monitoring of company fundamentals, price movements and valuations, company releases, company news flow, and industry trends.

The Capital Market Research team and Securities Analysts use a variety of sources to obtain objective information and data, including news aggregators, trade magazines or journals, company filings and communications, government websites, government releases, NGOs, a wide variety of popular and academic financial media, as well as several data sources including Standard & Poor's Capital IQ, Bloomberg, MSCI Barra Analytics, FactSet, ClariFi and third-party research subscriptions.

Further, as part of ongoing coverage of portfolio positioning, the IPC meets with the corresponding Capital Markets Research team to review the Fund's sector positioning and discuss if any changes are needed. They also meet with Securities Analysts to review individual holdings and evaluates how well the stock's "thesis to own" is evolving on a fundamental basis, and whether or not it is reflected in the stock price.

Engagement policies

In compliance with the requirements of the Shareholder Rights Directive II (EU/2017/828) (as transposed into Irish law), the Investment Manager has put in place a policy describing how it integrates shareholder engagement into the investment strategy of each of the sub-funds of the Company, which includes the Fund.

The Investment Manager is an active investment manager that engages with companies as part of its fundamental analysis and to clarify or express concerns over potential ESG issues at the firm or industry level.

The Investment Manager holds meetings with the management teams of Investee Companies as necessary to discuss issues the Investment Manager feels are pertinent to analysing an Investee Company or better understanding peers or relevant industry factors. Information uncovered during engagement is incorporated into the Investment Manager's fundamental analysis. Depending on the issue, the Investment Manager may engage in additional meetings with Investee Company management, intervene in concert with other institutions on the issue or meet with appropriate members of an Investee Company's board. The Investment Manager commonly engages with Investee Company management on proxy voting issues, particularly when Institutional Shareholder Services, Inc. is in disagreement with management. To encourage a real-time, active engagement dialogue, the Investment Manager prefers either a phone call or in-person meeting with the Investee Company.

The Investment Manager has dedicated staff that works to identify ESG risks and opportunities and conducts engagement with Investee Companies. The Investment Manager utilises a combination of qualitative and quantitative information to generate a focus list of potential ESG engagement opportunities. The Investment Manager identifies opportunities by using a top-down ESG review of issues, geographies, or sectors; ongoing portfolio monitoring of company sustainability-related disclosures or controversies; and when the company's activity results in it being assigned a red flag (severe controversy). Such information includes the consideration of PAIs on sustainability factors such as those related to GHG emissions, biodiversity, human rights, employee and social matters, anti-corruption and anti-bribery. The list is further refined based on bottom up company research. As part of the engagement process, the Investment Manager reviews a wide range of materials, which may include: analysis from the Data Providers, Investee Company financial and sustainability disclosures, research from responsible investment network partners and relevant NGO reports. There is no guarantee that the Investment Manager will directly engage with all, or any, of the Fund's Investee Companies in any given year, as direct engagements are determined based on a multitude of factors. These factors include, without limitation, the PAIs on sustainability factors listed above as well as a combination of qualitative and quantitative information used to generate a focus list of potential ESG engagement opportunities.

A more complete description of these activities can be found in the Investment Manager's SRD II Shareholder Engagement Policy, which can be found here: https://institutional.fisherinvestments.com/en-us/process/esg.

Designated reference benchmark

The Fund has designated the Benchmark as the reference benchmark to determine whether it is aligned with some of the environmental and/or social characteristics that it promotes. The Benchmark is a mainstream index that does not take account of ESG factors in its construction and is therefore not continuously aligned with the environmental or social characteristics promoted by the Fund.

Further details of the Benchmark (including information on its constituents, weightings, full calculation methodology, criteria for rebalancing, calculation process and leverage effect) can be navigated to from the following link: https://www.ftserussell.com/products/indices/russell-us.

Amendments

01 March 2024

• The methodologies disclosure was updated to reflect the Strategy's removal of the Belgian Ecolabel exclusion set.